


Input voltage	Output voltage	Output current	Output power	Efficiency	Size
9-40V DC	24V DC	15 Amps	360 Watts	98.2%	100*80*39mm



The WG9-40S2415 is a Non-isolated DC-DC converter that uses a synchronous rectification technology, and features high efficiency and power density. It has the dimensions of $100 \text{mm} \times 80 \text{mm} \times 39 \text{mm}$ (3.94 in. x 3.15 in. x 1.54 in) and provides the rated output voltage of 24V and the maximum output current of 15A.

Features

- Design meeting RoHS / CE
- \bullet High efficiency: 98.2% (@24Vin, 25°C)
- Non-isolated between input and output
- 100% full stable current output
- Support -40 °C environment
- 100% full load burn-in test
- Short circuit, Over load, Low voltage protections
- Remote ON/OFF control (optional)
- Waterproof level IP68
- 2 Years warranty

Applications

- Industrial
- Alternative Energy
- Golf Cart
- Forklift
- Electromotor
- Telecommunications
- Boat & Yacht
- Medical
- LED Marketplaces and so on.

Model naming method

WG9-40S2415

WG: "szwengao" company name

9-40 : Input rated voltageS : Single output type

24 : Output voltage

15: Output current



Electrical Specifications

Conditions: TA = 25 °C (77°F), Airflow = 1 m/s (200LFM), Vin =24V, Vout =24V, unless otherwise specified.

Parameter	Min.	Тур.	Max.	Units	Remarks	
Absolute maximum rati	ngs					
Operating ambient						
temperature	-40	-	+50	°C		
Shell ambient						
temperature	-40	-	83	°C		
Storage temperature	-55	-	100	°C		
Operating humidity	5	-	95	%	Non-condensing	
Atmospheric pressure	62	-	106	Кра		
Altitude	-	-	4000	m		
Cooling way	-	-	-		Natural cooling	
Input characteristics		1				
Input voltage	9	12/24/36	40	V	-	
Max. input voltage	-	-	45	V	Continuous	
Undervoltage shutdown	8.5	8.7	9.0	V	Automatic recovery	
Undervoltage recovery	8.8	9.0	9.20	V	Automatic recovery	
Max. input current	-	-	42.3	А	Vin =9V; Iout =15A	
No load current	-	120	150	mA	Vin =24V	
Positive electrode cable	10	-	=	AWG	If the wire length is greater than 50cm, it is	
Negative electrode cable	10	-	=	AWG	recommended to use a thicker wire diameter.	
Enable PIN cable	-	-	=	AWG	If the product has this feature	
Fuse	-	60	-	Α	Input positive has built-in fuse	
Output characteristics						
Efficiency	-	98.2%	-	%	Vin =24V; Iout =15A	
Output voltage	23.8	24.2	24.4	V	Vin =24V; Iout =15A	
Regulator accuracy	-	±5	-	%		
Voltage regulation	-	±3	-	%		
Load Regulation	-	±3	-	%		
Overvoltage protection	45.5	46.0	47.0	V		
Output current	0	-	15	А		
Overcurrent protection	16	17	18	А	Vin=24V	
External capacitance	-	NA	-	μF	Don't need	
0.10.1.10.10.0.10.10.10.	-	200	290	mVp-p	Vin =9-40V; Iout=15A,	
Output ripple and noise					Oscilloscope bandwidth: 20 MHz	
Output voltage rise time	-	380	450	mS		
Boot delay time	-	400	450	mS		
Out voltage overshoot	-	-	5	%	Vin =24V, 50%-75% Load step	
Over temperature			0.5	°C	Shell	
protection			85	ر ا		
Chart circuit protection	-	Yes	-		Long-term (4 hours) short circuit is not	
Short circuit protection					damaged, Hiccup mode	
Positive electrode cable	12	-	-	AWG	If the wire length is greater than 50cm, it is	
Negative electrode cable	12	-	-	AWG	recommended to use a thicker wire diameter.	



Safety and EMC features						
Anti-electric Strength	Input to Output	-	V	Landan and American		
	Input to Shell	Shell ≥500		Leakage current ≤ 3.5mA, 1min,		
	Output to Shell	≥500	V	no breakdown, no arcing		
Insulation resistance	Input to Output					
	Input to Shell ≥5		МΩ	Test voltage = 500V		
	Output to Shell					
Other characteristics						
Weight	≤ 550		g			
Package	White box					
MTBF	≥200,000		Н	Vin= 24V; Iout= 15A		
Switching frequency	150±10		KHz			

Characteristic Curves

Conditions: TA = 25°C (77°F), Vin = 24V, Vout = 24V, unless otherwise specified.

Figure 1, Efficiency

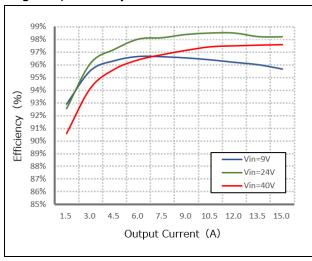


Figure 2, Power dissipation

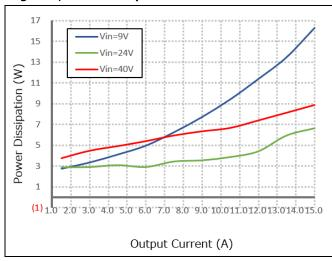
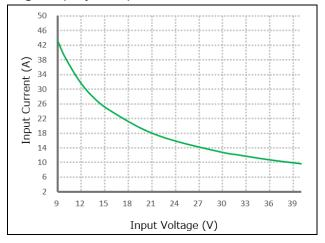


Figure 3, Input V-I, Iout=15A





Typical Waveforms

Conditions: TA = 25° C (77° F), Vin = 24V, unless otherwise specified.

Figure 4, 25% - 50% load dynamic

Figure 5, 50% - 75% load dynamic

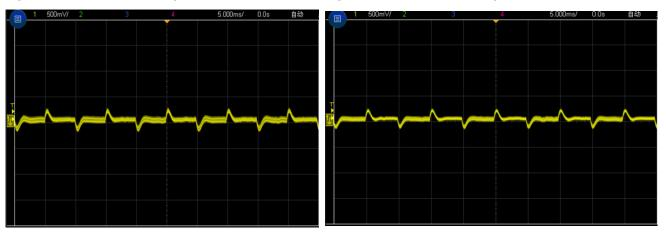
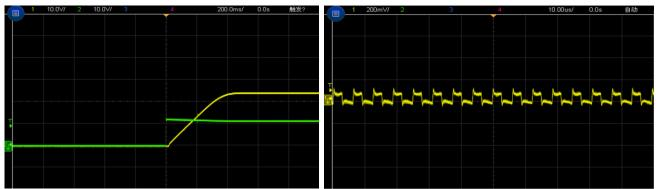


Figure 6, Output voltage established (Iout = 15A) Figure 7, Output ripple & noise (Iout = 15A)





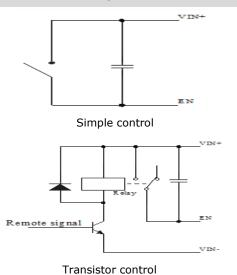


Feature Description

Remote On/Off (EN) (Optional)

Logic	Low level	High level	Left open
Enable	(0 - 9Vdc)	(9-40Vdc)	
Positive logic	Off	On	Off

Various circuits for driving the EN



Input Undervoltage Protection

The converter will shut down after the input voltage drops below the under-voltage protection threshold for shutdown. The converter will start to work again after the input voltage reaches the input under voltage protection threshold for startup. For the Hysteresis, see the Protection characteristics.

Output Overcurrent Protection

The converter equipped with current limiting circuitry can provide protection from an output overload or short circuit condition. If the output current exceeds the output overcurrent protection set point, the converter enters hiccup mode. When the fault condition is removed, the converter will automatically restart.

Overtemperature Protection

A temperature sensor on the converter senses the average temperature of the module. It protects the converter from being damaged at high temperatures. When the temperature exceeds the over temperature protection threshold, the output will shut down. It will allow the converter to turn on again when the temperature of the sensed location falls by the value of Over temperature Protection Hysteresis

Wiring Instructions

The input and output of this product is terminals. The user should ensure that the input and output wires and terminals are connected reliably, and pay attention to the wire diameter to meet the requirements of the power supply current. If the cable to be used is long, it needs Considering the voltage drop of the wire, if the voltage drop is too large, the voltage output at the load end may not meet the load demand. In this case, consider using a thicker wire diameter or reducing the length of the wire. Generally, if long wiring is required. Long line should be used on the side where the current is relatively small. For example, this product is a step-down product, so long lines should be used on the input side.



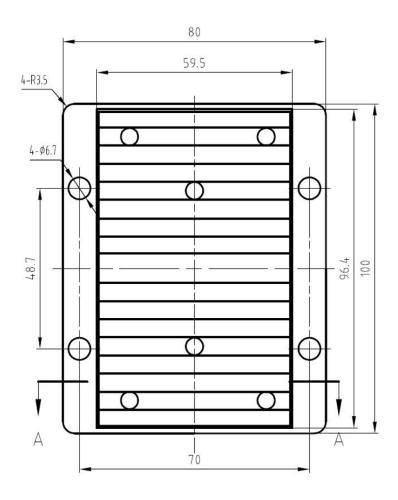
Thermal Consideration

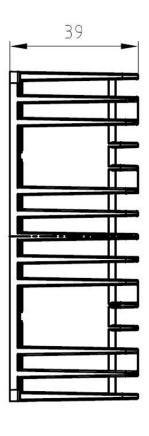
Sufficient airflow should be provided to help ensure reliable operating of the WG9-40S2415

Therefore, thermal components are mounted on the top surface of the WG9-40S2415 to dissipate heat to the surrounding environment by conduction, convection, and radiation. Proper airflow can be verified by measuring the temperature at the middle of the base plate.



Dimension (unit: mm)





Shenzhen Wengao Electronic Co., Ltd

A: 2/F A, Bldg.A2, Anle Ind. Hangcheng RD., Xixiang Street, Baoan Dist., Shenzhen, China 518102

T: +86 755 29418061 F: +86 755 29418061 E: <u>info@wengaoelec.com</u> W: www.wengaoelec.com