5 Channel RGB+CCT LED RF Controller

Model No.: V5-L

5 Channels/Step-less dimming/Wireless remote control/Push Dim/Auto-transmitting/Synchronize



FC C CE RoHS EMC RED

Features

- Match with RF 2.4G single zone or multiple zone RGB+CCT remote control.
- One RF controller accept up to 10 remote control.
- 4096 levels 0-100% dimming smoothly without any flash.
- Built in 10 dynamic mode, include jump or gradual change style.
- Auto-transmitting function: Controller automatically transmit signal to another controller with 30m control distance.
- Synchronize on multiple number of controllers.
- Connect with external push switch to achieve on/off and 0-100% dimming function.

Reverse polarity

Short circuit

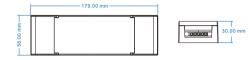
Over heat

Technical Parameters

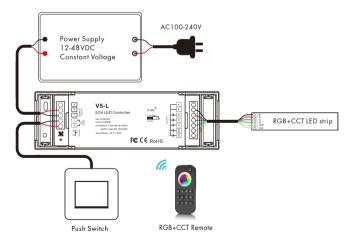
Input and Output		Dimming data	
Input voltage	12-48VDC	Input signal	RF 2.4GHz + Push Dim
Input current	30.5A	Control distance	30m(Barrier-free space)
Output voltage	5 x (12-48)VDC	Dimming gray scale	4096 (2^12) levels
Output current	6A/CH @ 12/24V 4A/CH @ 36/48V	Dimming range	0 - 100%
		Dimming curve	Logarithmic
Output type	Constant voltage	PW/M Frequency	500Hz (default)
			1
Environment		Safety and EMC	
Operation temperature	Ta: -30 °C ~ +55 °C	EMC standard (EMC)	EN301 489,EN 62479
Case temperature (Max.)	Tc:+85°C	Safety standard(LVD)	EN60950
IP rating	IP20	Radio Equipment(RED)	EN300 328
		Certification	CE,EMC,IVD,RED
Warranty and Protection			
Warranty	5 years		

Mechanical Structures and Installations





Wiring Diagram



Note: Long press match key for 10s, RGB and CCT light can not be on at the same time. Long press match key for 15s, RGB and CCT light can be on at the same time. above operation will also restore the factory setting.

Protection

Dimming curve for RGB

Match Remote Control (two match ways)

End user can choose the suitable match/delete ways. Two options are offered for selection:

Use the controller's Match key

Use Power Restart

Match:

Short press match key, immediately press on/off key (single zone remote) or zone key (multiple zone remote) on the remote The IED indicator fast flash a few times means match is successful

Delete.

Press and hold match key for 5s to delete all match. The LED indicator fast flash a few times means all matched remotes were deleted

R8-5

4 zone remote

Available remote controller

Match:

Switch off the power, then switch on power again, immediately short press on/off key (single zone remote) or zone key (multiple zone remote) 3 times on the remote. The light blinks 3 times means match is successful

Delete:

RT10

4 zone remote

Switch off the power, then switch on power again, immediately short press on/off key (single zone remote) or zone key (multiple zone remote) 5 times on the remote. The light blinks 5 times means all matched remotes were deleted

T15

4 zone remote

Dynamic mode list

No.	Name	No.	Name
1	RGB jump	6	RGB fade in and out
2	RGB smooth	7	Red fade in and out
3	6 color jump	8	Green fade in and out
4	6 color smooth	9	Blue fade in and out
5	Color temperature smooth	10	White fade in and out

Dual color control

CH4=Warm white IFD

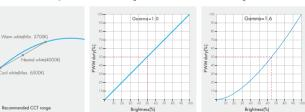
CH5=Cool white LED

Each channel can supply up to 144W(@24V) and white balance can be controlled as such:

Color temperature	Cool white	Neutral white	Warm white
Power distribution	CH4=0W,CH5=144W	CH4=144W,CH5=144W	CH4=144W,CH5=0W



Dimming curve for CCT



Malfunctions analysis & troubleshooting

Malfunctions	Causes	Troubleshooting
No light	 No power. Wrong connection or insecure. 	1. Check the power. 2. Check the connection.
Wrong color	1. Wrong connection of R/G/B/WW/CW wires.	1. Reconnect R/G/B/WW/CW wires.
Uneven intensity between front and rear, with voltage drop 4. Overload beyond controller capability.		 Reduce cable or loop supply. Change wider wire. Replace higher power supply. Add power repeater.
No response from the remote 1. The battery has no power. 2. Beyond controllable distance. 3. The controller did not match the remote.		 Replace battery. Reduce remote distance. Re-match the remote.

1 zone remote Push Dim

...

R17

Click	ON/OFF
Double Click	Change from color mode to tunable white mode and vice-versa
Long press(>1s) from OFF	If an color mode change rotation speed; If an tunable white mode color temperature UP/DOWN (turn off and turn on to return dimming)
Long press(>1s) from ON If on color mode start/stop color rotation; If on tunable white mode dimming UP/DOWN	

RT5

1 zone remote

Color rotation:

We can select 4 rotation speed: 10 flash/s means 6 seconds color rotation 5 flash/s means 30 seconds color rotation 2 flash/s means 1 minute color rotation 1 flash/s means 6 minutes color rotation